# A global meta-analysis of soil exchangeable cations, pH, carbon, and nitrogen with afforestation

Sean T. Berthrong,  $^{1,4}$  Esteban G. Jobbágy,  $^{2,3}$  and Robert B. Jackson  $^{1,3}$ 

<sup>1</sup>University Program in Ecology, Duke University, Campus Box 90338, Durham, North Carolina 27708 USA <sup>2</sup>Grupo de Estudios Ambientales, IMASL, Universidad Nacional de San Luis y CONICET, Ejército de los Andes 950, San Luis 5700 Argentina <sup>3</sup>Department of Biology and Nicholas School of the Environment, Duke University, Campus Box 90338, Durham, North Carolina 27708 USA

Abstract. Afforestation, the conversion of non-forested lands to forest plantations, can sequester atmospheric carbon dioxide, but the rapid growth and harvesting of biomass may deplete nutrients and degrade soils if managed improperly. The goal of this study is to evaluate how afforestation affects mineral soil quality, including pH, sodium, exchangeable cations, organic carbon, and nitrogen, and to examine the magnitude of these changes regionally where afforestation rates are high. We also examine potential mechanisms to reduce the impacts of afforestation on soils and to maintain long-term productivity.

Across diverse plantation types (153 sites) to a depth of 30 cm of mineral soil, we observed significant decreases in nutrient cations (Ca, K, Mg), increases in sodium (Na), or both with afforestation. Across the data set, afforestation reduced soil concentrations of the macronutrient Ca by 29% on average (P < 0.05). Afforestation by *Pinus* alone decreased soil K by 23% (P < 0.05). Overall, plantations of all genera also led to a mean 71% increase of soil Na (P < 0.05). Mean pH decreased 0.3 units (P < 0.05) with afforestation.

Afforestation caused a 6.7% and 15% (P < 0.05) decrease in soil C and N content respectively, though the effect was driven principally by *Pinus* plantations (15% and 20% decrease, P < 0.05). Carbon to nitrogen ratios in soils under plantations were 5.7–11.6% higher (P < 0.05). In several regions with high rates of afforestation, cumulative losses of N, Ca, and Mg are likely in the range of tens of millions of metric tons. The decreases indicate that trees take up considerable amounts of nutrients from soils; harvesting this biomass repeatedly could impair long-term soil fertility and productivity in some locations. Based on this study and a review of other literature, we suggest that proper site preparation and sustainable harvest practices, such as avoiding the removal or burning of harvest residue, could minimize the impact of afforestation on soils. These sustainable practices would in turn slow soil compaction, erosion, and organic matter loss, maintaining soil fertility to the greatest extent possible.

Key words: acidification; afforestation; base cations; salinity; soil carbon; soil nutrients; sustainable harvest.

### Introduction

Afforestation, planting trees on land that has not previously been forested for at least 50 years, has been featured as a potential mechanism to sequester carbon dioxide (Vitousek 1991, Houghton et al. 1999, Wright et al. 2000, McCarl and Schneider 2001, Hoffert et al. 2002, Jackson et al. 2002, Jackson and Schlesinger 2004, Pacala and Socolow 2004, Lal 2008). Afforestation has also gained attention as a means for developed countries to mitigate their carbon emissions through offset programs such as the Clean Development Mechanism of the Kyoto Protocol. However, the fast growth rates of plantations compared to other vegetation types can lead

to higher demand for soil nutrients (Mendham et al. 2003b, Merino et al. 2004, Zhang et al. 2004). Depending on how sustainably the harvested biomass is managed, its frequent removal can deplete soil nutrients from these ecosystems, lowering primary productivity of future rotations and reducing their long-term potential as carbon sinks (Bi et al. 2007). The goal of our study was to quantify the effects of afforestation on soil nutrients and to suggest forestry practices that can ameliorate any negative impacts of afforestation.

Globally, the scope of afforestation has rapidly increased in recent decades. As of 2005, roughly 140 million ha were grown as afforested plantations, with ~2.8 million more hectares afforested per year (FAO 2006b). The afforestation rate is likely to increase, since many plantations typically produce greater economic returns than native forests, particularly those of

Manuscript received 19 September 2008; revised 19 February 2009; accepted 3 March 2009. Corresponding Editor: K. K. Treseder

<sup>&</sup>lt;sup>4</sup> E-mail: sberthrong@gmail.com

nonnative *Pinus* and *Eucalyptus* (Cubbage et al. 2006; see Plate 1). With a potential 34 million more hectares afforested by 2020, managers need to understand the long-term effects of plantation establishment on soils and how this could affect long-term productivity.

Plantations have many potential economic and ecological benefits beyond simple carbon sequestration. For example, afforestation of marginal agricultural and grazing lands can reduce soil erosion and diversify and improve revenues (Geary 2001, Cubbage et al. 2006). Plantations may grow faster than natural forests and produce more timber products per year, reducing the amount of land needed to meet wood demand globally (Wright et al. 2000). Sustainable harvest of afforested plantations could therefore reduce the loss of primary forest, preserving biodiversity (ABARE and Jaako-Poyry 1999, FAO 2001b). Forested plantations already contribute >35% of the world's industrial wood products, even though plantations account for only ~4% of the global forested area (ABARE and Jaako-Poyry 1999, FAO 2001b).

Afforestation can occur in many different forms. The UN Food and Agriculture Organization (FAO) defines afforestation as either the establishment of forests on historically treeless areas or on land cleared of native forests for at least 50 years. Although afforestation is typically conducted with fast-growing, exotic tree species, native species are used in a smaller subset of afforested areas. These different scenarios (treeless vs. deforested regions, exotic vs. native species) can potentially lead to different trajectories of ecosystem change, including different rates of C storage, nutrient depletion, and biomass increment; nevertheless, convergent trends such as the redistribution of soil nutrients to tree biomass and soil acidification may emerge. In this study we include data on many different pathways of afforestation in order to find effects that are common across afforestation scenarios.

By redistributing nutrients from soils to biomass, afforestation has potentially strong effects on plant macronutrients (Jobbagy and Jackson 2003, 2004b, Farley et al. 2008). Nutrient uptake and subsequent harvest and removal of biomass can deplete cations, including calcium (Ca), magnesium (Mg), and potassium (K) (Richter et al. 1994, Mendham et al. 2003a, Zhang et al. 2004). Jobbágy and Jackson (2003) showed that the redistribution of base cations from soils to biomass acidified the surface soil of Eucalyptus plantations in Argentina; this phenomenon was also observed globally for *Pinus* and *Eucalyptus* plantations (Jackson et al. 2005). Sodium redistribution caused by afforestation with Eucalyptus plantations can even salinize soils in some locations; in the Argentine pampas, for instance, afforestation caused a 4-19-fold salinization of soils and ground water compared to native grasslands (Jobbagy and Jackson 2004a).

Previous research, primarily in New Zealand and Australia, has shown that afforestation can significantly alter both soil carbon (C) and nitrogen (N) stocks. *Pinus* and *Eucalyptus* afforestation was shown to decrease soil carbon content by a mean of 10% (Davis and Condron 2002, Guo and Gifford 2002). In the same region, a study of afforestation with *Pinus radiata* found a reduction in total soil N by more than 45% (Parfitt et al. 2003*a*, *b*). In addition, afforestation in Australia was shown to slow the rate of N supply by soil (N mineralization) to plant-available forms (O'Connell et al. 2003). The potential loss of C and N from soils with afforestation suggests that future plantation productivity on these soils might be less than in the initial rotations.

This study examines the effects of afforestation on soils through a formal meta-analysis of soil changes, including soil cations, acidity, carbon, and nitrogen. Our study examines data from numerous different families and genera of plantation species from globally distributed sites. Based on the results of site-specific and regional studies, we predict that afforestation will lead to more acidity and Na in soils and lower nutrient cations, carbon, and nitrogen contents. We discuss potential management tools to reduce the long-term impacts of afforestation on soil and to enable plantations to continue as productive, sustainable sinks for carbon sequestration.

#### **METHODS**

#### Literature search and calculations

Data sources on the effects of afforestation on soil were assembled from the scientific literature through the end of 2007. We contacted investigators and searched the online databases Web of Science and Agricola for available papers (data *available online*). <sup>5,6</sup> We limited the search parameters to papers whose title, abstract, or keywords referred to afforestation or plantation; soil; and grass, grassland, pasture, or shrubland. Of the papers returned by the search, we selected those that had a paired-sample or chronosequence design; the final data set contained 71 papers with 153 independent sites (Tables 1 and 2).

The data set contains analyses of afforestation with many different tree species, which we grouped into the following categories: *Eucalyptus* spp., *Pinus* spp., angiosperms other than *Eucalyptus* (henceforth "other angiosperms"), and conifers other than *Pinus* (henceforth "other conifers"). We chose these groupings since *Eucalyptus* and *Pinus* were the most commonly planted genera (FAO 2006a). The proportion of studies in each genus or type in our analysis is similar to the global distribution of genera and types (FAO 2001a). For instance, ~50% of sites in this analysis are *Pinus* plantations compared to ~45% of the afforested area globally (Table 1; FAO 2001a, b). The majority of the

 $<sup>^{5}</sup>$   $\langle http://isiknowledge.com \rangle$ 

<sup>6 (</sup>http://agricola.nal.usda.gov)

Table 1. Studies included in this meta-analysis.

Reference	Country	Plantation type
Adams et al. (2001)	New Zealand	other conifer
Adams et al. (2001) Alfredsson et al. (1998)	New Zealand New Zealand	pine other conifer
Alfredsson et al. (1998)	New Zealand	pine
Alriksson and Olsson (1995)	Sweden	other conifer
Barton et al. (1999)	Scotland	pine
Binkley and Resh (1999)	USA	eucalyptus
Binkley et al. (1989)	USA Australia	pine
Burton et al. (2007) Chen et al. (2007)	China	pine pine
Chen et al. (2000)	New Zealand	pine
Condron and Newman (1998)	New Zealand	other conifer
Condron and Newman (1998)	New Zealand	pine
Davis (1994)	New Zealand	pine
Davis (1995)	New Zealand New Zealand	pine
Davis (2001) Davis and Lang (1991)	New Zealand	pine pine
Del Galdo et al. (2003)	Italy	other angiosperm
Garbin et al. (2006)	Brazil	pine
Garg and Jain (1992)	India	other angiosperm
Giddens et al. (1997)	New Zealand	pine
Gilmore and Boggess (1963) Groenendijk et al. (2002)	USA New Zealand	pine pine
Guevara-Escobar et al. (2002)	New Zealand New Zealand	other angiosperm
Guo et al. (2007)	Australia	pine
Hawke and O'Connor (1993)	New Zealand	pine
Hofstede et al. (2002)	Ecuador	other angiosperm
Hofstede et al. (2002)	Ecuador	pine
Huygens et al. (2005) Jain and Singh (1998)	Chile India	pine other angiosperm
Jobbagy and Jackson (2003)	Argentina	eucalyptus
Jug et al. (1999)	Germany	other angiosperm
Lilienfein et al. (2000)	Brazil	pine
Lima et al. (2006)	Brazil	eucalyptus
Mao et al. (1992)	China USA	eucalyptus
Markewitz et al. (1998) Martens et al. (2004)	USA	pine other angiosperm
Menyailo et al. (2002)	Russia	other angiosperm
Menyailo et al. (2002)	Russia	other conifer
Menyailo et al. (2002)	Russia	pine
Merino et al. (2004)	Spain	other angiosperm
Montagnini (2000) Musto (1992)	Costa Rica South Africa	other angiosperm eucalyptus
Musto (1992)	South Africa	other angiosperm
Musto (1992)	South Africa	pine
Muys and Lust (1993)	Belgium	other angiosperm
Nielsen et al. (1999)	Denmark	other conifer
Noble et al. (1999)	Australia	other angiosperm
Noble et al. (1999) Nosetto et al. (2006)	Australia Argentina	pine pine
O'Connell et al. (2003)	Australia	eucalyptus
Ohta (1990)	Phillipines	other angiosperm
Ohta (1990)	Phillipines	pine
Parfitt et al. (1997)	New Zealand	pine
Parfitt et al. (2003 <i>b</i> ) Payet et al. (2001)	New Zealand South Africa	pine
Prosser et al. (1993)	Australia	pine eucalyptus
Quideau and Bockheim (1997)	USA	pine
Resh et al. (2002)	Puerto Rico	eucalyptus
Resh et al. (2002)	Puerto Rico	other angiosperm
Reynolds et al. (1988)	UK	other conifer
Rhoades and Binkley (1996) Rhoades and Binkley (1996)	USA USA	eucalyptus other angiosperm
Richter et al. (1994)	USA	pine pine
Ross et al. (1999)	New Zealand	pine
Ross et al. (2002)	New Zealand	pine
Saggar et al. (2001)	New Zealand	pine
Schipper and Sparling (2000)	New Zealand	pine
Scott et al. (2006) Sharrow and Ismail (2004)	New Zealand USA	pine other conifer
	India	
Singh et al. (1998)		eucalyptus

Table 1. Continued.

Reference	Country	Plantation type		
Singh et al. (1998)	India	other angiosperm		
Sparling et al. (2000)	New Zealand	pine		
Vesterdal et al. (2002)	Denmark	other conifer		
Williams et al. (1977)	UK	pine		
Wu et al. (2006)	China	pine		
Yeates and Saggar (1998)	New Zealand	pine		
Yeates et al. (2000)	New Zealand	pine		
Yuste et al. (2007)	USA	pine		
Zhao et al. (2007)	China	pine		
Zinn et al. (2002)	Brazil	eucalyptus		
Zinn et al. (2002)	Brazil	pine		

original vegetation types in our database were grasslands or pastures (73%), followed by abandoned or degraded agricultural lands (25%), whereas only three sites (2%) corresponded to shrublands with incomplete canopy closure.

Across studies, the depth of the mineral soil varied greatly from 2.5 to 100 cm. There were only six studies with data on forest floor organic horizons, which together with inconsistent definitions of organic horizons, led us to restrict our analysis to mineral soils. We further restricted our analysis to the top 30 cm of mineral soil since that depth increment contains the highest concentrations of soil organic matter and has the strongest reaction to afforestation (Jobbagy and Jackson 2000).

If a study reported C or N as a percentage of soil mass, we converted the values to metric tons (C or N) ha<sup>-1</sup> by multiplying the percentage carbon or nitrogen by 100, bulk density (g soil/cm), and sampling depth (cm). Some of the studies did not report soil bulk density. Initially, we attempted to estimate bulk density from soil texture, but this, too, was rarely reported. Therefore, where needed we estimated bulk density (BD in g soil/cm<sup>3</sup>) using Eq. 1 (Post and Kwon 2000):

$$BD = \frac{100}{\frac{OM\%}{0.244} + \frac{100 - OM\%}{1.64}}$$
 (1)

where OM% is the percentage of soil organic matter, assuming that organic matter equals percentage soil carbon divided by 0.58 (Mann 1986).

For all soil variables in this meta-analysis (soil pH, cations, C, and N) there were multiple methods used by

different studies. Cations were measured predominately by flame atomic absorption spectroscopy (84%) with a smaller number (16%) by inductively coupled plasma mass spectrometry. Soil pH was measured with pH electrodes in deionized water (77%), 0.01 kmol/L CaCl<sub>2</sub> (21%), and BaCl<sub>2</sub> (2%). Soil C and N were determined predominately by combustion (70%), with 28% of C analyses by Walkley-Black/dichromate digestion, 2% by loss on ignition, and 23% of N analyses by Kjeldahl digestion. To compensate for potential methodological artifacts, we used the proportion response (response ratio of afforested value/control value described below) of variables for each site.

#### Meta-analysis

Our goal was to determine the mean effect of afforestation on soil variables. We calculated the effect size of afforestation on a soil variable for a given site as a response ratio,  $r = X^{E}/X^{C}$ , where  $X^{E}$  is the mean value for a site of a given soil variable under afforestation, and  $X^{C}$  is the mean value of the same site's control (Hedges et al. 1999, Gurevitch and Hedges 2001). To match the scale of pH (logarithmic) to the linear scales of all other variables in the meta-analysis, we transformed to hydrogen ion concentration values (10-pHunits) to calculate response ratios, yet we present the results of the meta-analysis in pH units for ease of interpretation. The response ratio was then transformed by the natural logarithm to make the values linear, so that an increase in a variable due to afforestation would be proportional and on the same scale as a decrease.

Ideally, the meta-analysis of response ratios should be weighted by the sample size and variances for a study.

TABLE 2. Number of studies in this meta-analysis by variable and afforestation type.

Afforestation type					Analyses				
	Na	Ca	Mg	K	pН	BS%	С	N	C:N
Eucalyptus	8	30	10	10	16	3	26	16	16
Other angiosperm	5	12	12	12	16	4	16	13	13
Pinus	33	46	46	42	68	28	71	61	61
Other conifers	6	8	8	8	9	6	7	7	7
Overall	52	96	76	72	109	41	120	97	97

Note: BS% is base saturation percentage.

TABLE 3. Percentage change due to afforestation.

Afforestation type	Analyses (%)				
	Na	Ca	Mg	K	
Eucalyptus Other angiosperm	250 (61, 674) 32 (15, 50)	-37 (-25, -47)			
Pinus Other conifers	81 (42, 136)	-31 (-17, -43) -16 (-2.4, -29)	-52 (-27, -70)	-23 (-2.1, -42)	
Overall	71 (35, 120)	-29 (-20, -37)			

*Notes:* BS% is base saturation percentage. Values reported are mean percentage gain (positive values) or loss (negative values) generated by bootstrapping, with 95% confidence interval in parentheses.

However, for some studies we were unable to determine independent sample sizes and variances, and the data were frequently not normally distributed. To compensate for small sample sizes, variance, nonnormality, and to include as many studies as possible, we used a nonparametric approach to statistical analyses, i.e., an unweighted meta-analysis (Gurevitch and Hedges 2001, Guo and Gifford 2002). Mean effect size (log response ratio) and 95% confidence intervals were generated by bootstrapping (10 000 iterations) in SAS (SAS Institute, Cary, North Carolina, USA; Efron and Tibshirani 1993). A mean effect size was significantly different from 0 if its 95% confidence interval did not overlap 0 (Gurevitch and Hedges 2001).

For ease of interpretation, we present the means of the variables for control and afforested rather than response ratios in some figures. This presentation is intended to provide a reasonable range of values on an absolute scale. However, the means alone of all sites in this study can mask the underlying effect size of afforestation due to variability in initial control values. To show the magnitude of the effect of afforestation while controlling for differences in initial control values, we also present the mean response ratios (transformed to percentage change due to afforestation) with 95% confidence intervals in square brackets. These percentages represent the mean percentage change for a given grass- or shrubland that has been afforested.

We also tested for correlations among the response ratios of the measured variables. Since several distributions were not Gaussian, we used the nonparametric Spearman's rank correlation coefficient. Correlation coefficients and tests of statistical significance were calculated using PROC CORR in SAS.

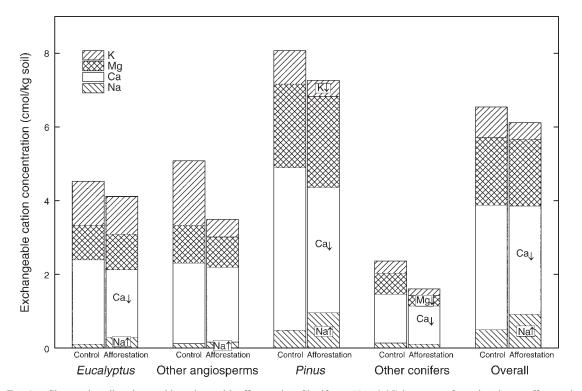


Fig. 1. Changes in soil exchangeable cations with afforestation. Significant (P < 0.05) increases of a cation due to afforestation within a plantation type are indicated by the cation name and an up arrow; decreases are indicated by a down arrow. See Table 2 for the number of studies used for each analysis, and Table 3 for means and 95% confidence intervals.

Table 3. Extended.

Analyses (%)						
pН	BS%	С	N	C:N		
-13 (-7.9, -18)				5.7 (0.05, 11.3)		
-5.9 (-4.3, -7.5) -6.5 (-1.2, -12) -5.7 (-4.3 -7.5)	-21 (-2.9, -37) -10 (-4.5, -17) -17 (-2.3, -17)	-15 (-8.6, -21)	-20 (-12, -27) -15 (-8.6, -21)	11.6 (3.5, 20) 5.9 (0.18, 11) 9.9 (4.2, 16)		

#### RESULTS

#### Exchangeable cations

Across diverse plantation types, we observed decreases in nutrient cations (Ca, K, Mg), increases in sodium (Na), or both concurrently with afforestation. Afforestation by Eucalyptus, Pinus, other conifers, and all vegetation types combined decreased soil Ca relative to controls by 37%, 31%, 16%, and 29%, respectively (each analysis P < 0.05; Fig. 1, Table 3). Afforestation with other conifers decreased Mg concentration by 52% (P <0.05; Fig. 1, Table 3). However, there was no significant effect of afforestation on soil Mg attributable to afforestation with Eucalyptus, Pinus, or other angiosperms. Afforestation with Pinus led to 23% lower concentrations of K (Fig. 1, Table 3). Afforestation with Eucalyptus, other angiosperms, and Pinus raised soil Na relative to controls by 250%, 32%, and 81%, respectively (Fig. 1, Table 3). Afforestation by other conifer genera did not induce a significant change in soil Na levels. If all afforestation types were combined, then soil Na concentration increased 71% relative to controls.

## Soil pH and base saturation

Exchangeable cation concentrations and soil pH are closely linked, and plantations also typically increased acidity and lowered exchangeable base cation saturation. Afforestation with *Pinus*, other conifers, and all vegetation combined reduced base saturation by 21%, 10%, and 17%, respectively (P < 0.05 for each; Fig. 2, Table 3). There was no effect of *Eucalyptus* or other angiosperms on base saturation (Fig. 2). Afforestation with *Eucalyptus* acidified soils vs. controls from pH 6.0 to 5.3 (Fig. 2, Table 3). *Pinus* plantations led to a moderate acidification from pH 5.7 to 5.4; other conifer plantations acidified soil from pH 4.6 to 4.4, and across all plantation types from 5.6 to 5.3 (P < 0.05; Fig. 2, Table 3).

Across all plantation types, there was a negative correlation (Spearman's  $\rho = -0.58$ , P = 0.006) between the response ratios for hydrogen ion concentration (soil pH) and base saturation (Fig. 3). We also found a negative correlation (Spearman's  $\rho = -0.56$ , P < 0.0001) between response ratios for hydrogen ion concentration and calcium (Fig. 3). Greater decreases in base

saturation and calcium due to afforestation therefore correlate with greater decreases in pH.

#### Carbon and nitrogen

Overall, the effects of afforestation on soil organic C and N were the greatest for *Pinus* plantations. Afforestation with *Pinus* decreased soil C stocks (g/m<sup>2</sup>) by 15% on average (Fig. 4, Table 3). However, there was no significant change in soil C with afforestation for

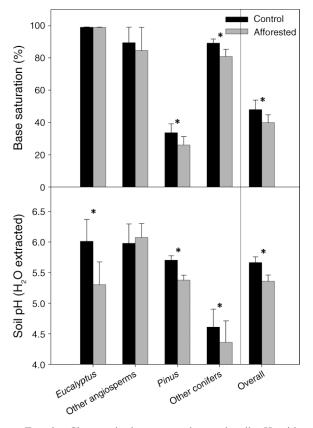


Fig. 2. Changes in base saturation and soil pH with afforestation. An asterisk indicates a significant difference (P < 0.05) between control and afforested for a given plantation type, and error bars represent standard error. Significance for pH was calculated based on [H $^+$ ] but is presented here in pH units for ease of interpretation. See Table 2 for the number of studies used for each analysis, and Table 3 for means and 95% confidence intervals.

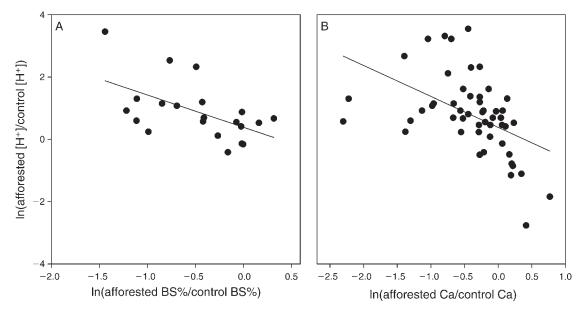


Fig. 3. Relationship between [H<sup>+</sup>], base saturation (BS%), and Ca. In panel A, the response ratio of BS% is negatively correlated with the response ratio of [H<sup>+</sup>] (Spearman's  $\rho = -0.58$ , P = 0.006, N = 21); 15 points are from *Pinus*, one from *Eucalyptus*, four from other conifers, and one from "other angiosperms." In panel B, the response ratio of Ca is negatively correlated with the response ratio of [H<sup>+</sup>] (Spearman's  $\rho = -0.56$ , P < 0.0001, N = 51); 28 points are *Pinus*, 10 from *Eucalyptus*, four from other conifers, and nine others from other angiosperms. Soils were analyzed up to 30 cm deep with a mean of 14 cm.

Eucalyptus, other conifers, or other angiosperms. Similarly, soil N decreased with afforestation in *Pinus* plantations and overall by 20% and 15%, respectively, but overall changes were driven exclusively by changes for *Pinus*. There was no significant change in soil N due to *Eucalyptus*, other angiosperms, or other conifers (Fig. 4, Table 3). Soil C:N increased significantly by 5.7%, 11.6%, 5.9%, and 9.9% with afforestation by *Eucalyptus*, *Pinus*, other conifers, and all types combined, respectively (Fig. 4, Table 3).

# Afforestation effects across regions with high rates of afforestation

The consistent direction and magnitude of effects across many genera and regions suggest that these effects are fairly general and may provide a reasonable estimate for global effects of afforestation on soil nutrients. Based on this study and on United Nations Food and Agriculture Organization (FAO) estimates of plantation area in regions with high rates of afforestation, we calculated the total amount of nutrients gained or lost from soils globally (Table 4). Given that much of the lost nutrient stock is likely stored in biomass and litter, these numbers represent large potential exports of harvested nutrients (and additions of Na). The largest losses of C and N from soils were in North and Central America with considerable losses also in China and Europe (Table 4). China and North and Central America lost the most Ca and China gained the most Na (Table 4).

#### DISCUSSION

Our afforestation analysis revealed consistent effects on soil properties across a broad range of locations and tree genera. Depletion of exchangeable cations was observed in three of four plantation types. Increases in soil Na were also found across three plantation types (Fig. 1). Consistent with the findings of Jackson et al. (2005), Eucalyptus and Pinus plantations significantly acidified soils (Fig. 2); we also found that other conifers acidified soils (Fig. 2). Soil C and N levels decreased, but only for Pinus plantations; however, afforestation with either Eucalyptus or Pinus significantly raised the soil C:N (Fig. 4). The fact that most of the significant differences were due to Eucalyptus or Pinus afforestation could be due either to the great availability of studies for those genera (and hence a greater power to detect differences) or because Eucalyptus or Pinus plantations are often not native to the region in which they are planted. The higher growth rates of these exotic plantations could lead to more drastic changes in soils than plantation using a native species of tree.

#### Exchangeable cations and sodium

Several potential mechanisms may explain the differences in exchangeable cations observed with afforestation (Fig. 1): uptake outpacing rates of supply, increased leaching to groundwater, or decreases in mineral weathering. However, in the Argentine pampas, afforestation of grasslands with *Eucalyptus camaldulensis* was found to decrease mineral soil cations by redistribution

from soil to biomass pools (Jobbagy and Jackson 2003). This redistribution of cations by *Eucalyptus* is attributable to increased cation uptake of plantations compared with the native grasses (Jobbagy and Jackson 2003). This mechanism likely explains our study's finding of the depletion of Ca, K, and Mg from soils across many different plantation genera (Fig. 1). Additionally, Jobbágy and Jackson (2003) found decreased cation exchange capacity (CEC) with losses in cations; the lower CEC could indicate a reduced capacity of soils to store cations, which suggests that new inputs of cations (gypsum or lime fertilizer) might not always increase Ca stocks to pre-afforestation levels.

If we estimate the change in stocks of exchangeable soil cations (kg/ha) from the data in Fig. 1 and the mean bulk density and sampling depth from the data set, then the mean loss of Ca from soils due to afforestation with Eucalyptus, Pinus, and other conifers is 0.53, 1.25, and 0.34 Mg/ha, respectively. These soil losses are within the range of published values for total biomass Ca; for example, several Eucalyptus plantations in Australia had an estimated total biomass Ca of 0.32 Mg/ha and a Pinus radiata plantation in Spain was estimated at 0.33 Mg Ca/ha (Turner and Lambert 1986, Ouro et al. 2001). Additionally, the mean amount of soil magnesium lost due to afforestation with other conifers in this study was 0.27 Mg/ha, compared to an estimate of Pinus radiata magnesium stocks of 0.68 Mg/ha (Ouro et al. 2001). The similarity in soil losses to total biomass content of Ca and Mg supports the hypothesis that uptake by plantations is a major driver of soil Ca and Mg loss (Richter et al. 1994) and that plantation management leaving as much residue in place as possible will minimize problems of soil fertility in the future.

The observed losses of exchangeable cations from mineral soils could decrease productivity of successive plantation rotations. Atmospheric inputs of Ca, K, and Mg are usually less than plant uptake, which is typically supplied through mineral weathering, mineralization, and leaching from plant biomass (Schlesinger 1997). Best practices of retaining logging residues and debarking harvested plantations on site could substantially reduce cation losses from afforestation. Residual parts of harvested trees with little commercial value (leaves, branches, and bark) contain the majority of Ca and Mg in forest biomass. Typically these residues are removed from the site or burned, leading to export or losses of cations through accelerated leaching (FAO 2002). Aboveground biomass in bark, leaves, twigs, and reproductive structures at Coweeta LTER contained 86% and 63% of the total biomass Ca and Mg (Day and Monk 1977). Retaining these residual components without mounding or burning (reducing leaching and erosion losses) could lead to lower long-term losses of soil Ca and Mg (Mendham et al. 2003a).

The observed increase in soil Na was likely caused by afforestation's effect on hydrology (Fig. 1). Jobbágy and Jackson posited that this increased Na due to *Eucalyptus* 

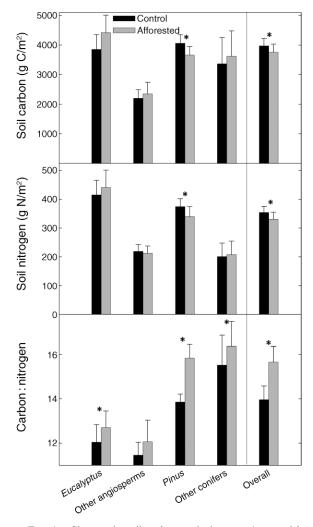


Fig. 4. Changes in soil carbon and nitrogen. An asterisk indicates a significant difference (P < 0.05) between control and afforested land for a given plantation type, and error bars represent standard error. See Table 2 for the number of studies used for each analysis, and Table 3 for means and 95% confidence intervals.

afforestation could be caused by three mechanisms: enhanced capillary rise of water through soil due to drier soil under plantations, decreased leaching to deep groundwater, or water uptake by roots from deeper soil depths (Jobbagy and Jackson 2004*a*, *b*). Because sodium is not essential to plant biochemistry, plants exclude it while taking up water and other cations. (Marschner 1995, Schlesinger 1997, Jobbagy and Jackson 2004*b*). Jobbágy and Jackson (2004*b*) demonstrated that increased water uptake by *Eucalyptus* plantations with sodium exclusion led to soil and groundwater salinization.

Soil pH, base saturation, and the soil exchange complex

Comparing soils from a similar climate, forest soils tend to be more acidic than grassland soils (Schlesinger

Table 4. Mean total significant losses or additions of nutrients with afforestation in surface soils across different regions of the world.

Region or country, afforestation type	Area (10³ ha)	Soil C lost (10 <sup>3</sup> Mg)	Soil N lost (10 <sup>3</sup> Mg)	Soil Ca lost (10 <sup>3</sup> Mg)	Soil Mg lost (10 <sup>3</sup> Mg)	Soil Na added (10 <sup>3</sup> Mg)
South Africa						
Eucalyptus Pinus Other broadleaf	566 724 123	2957	259	302 904		354 120 2
China						
Eucalyptus Pinus Other conifer Other broadleaf	2397 10 031 16 160 13 304	40 971	3582	1277 12 521 5544	2392	1498 1665 186
South and South East Asia						
Eucalyptus Pinus Other conifer	4047 1734 273	1115	619	2156 2164 94		2529 288
Other broadleaf	11 104			94		155
Europe						
Pinus Other conifer Other broadleaf	10 945 9077 3730	44 704	3908	13 661 3114	1343	1817 52
North and Central America						
Eucalyptus Pinus Other conifer Other broadleaf	198 15 440 88 511	63 063	5513	105 19 272 30	13	124 2563 7
Australia and New Zealand						
Eucalyptus Pinus Other conifer	549 2602 163	10 628	929	292 3248 56	24	343 432
Brazil, Argentina, and Chile						
Eucalyptus Pinus Other conifer	3777 4253 104	17 371	1519	2012 5309 36	15	2360 706
Other broadleaf	585			30	13	8

Notes: Estimated total area (ha) of afforested area for regions is based on UN FAO data from voluntary country reports; empty cells indicate that not all countries in every region are represented (FAO 2006a, b). The estimates of area are conservative; only deliberately planted forests designated for harvest were counted. Losses or additions of C and nutrients were calculated from differences in means from Figs. 1 and 4. Total C and N were measured up to 30 cm of mineral soil. Total stocks for Ca, Mg, and Na were estimated using the mean bulk density of soils (1.068 g/cm³) and mean sampling depth (0.14 m) in our database.

1997, Chapin et al. 2002). This difference in acidity can be generated through several mechanisms, including increased production of organic acids or generation of carbonic acid from higher rates of autotrophic respiration (Richter and Markewitz 1995). The increased acidity of forests may also be caused by increased uptake of cations by trees and consequent changes in the proportions of cations adsorbed to the soil exchange complex (Jobbagy and Jackson 2003, 2004b). The consistent effects on cations by afforestation in our analysis suggest that changes in the proportions of cations could be a major driver behind the higher acidity of forest soils (Figs. 1 and 2). For example, afforestation decreased Ca, Mg, and K in many different plantation types, and concurrently increased concentrations of Na and H<sup>+</sup> (Figs. 1 and 3). Additionally, the correlation between decreased base saturation and Ca with increased H<sup>+</sup> suggests that the exchangeable cations (Ca, Mg, K) taken up by afforested plantations tend to

be replaced on soil exchange sites by H<sup>+</sup>. The consequence of this change is a soil exchangeable pool with a higher proportion of H and Na ions. The consistency of these effects in this study across broad geographic regions and differing tree plantation types suggests that relocation of cations could be a general mechanism driving the acidity of forests across many different ecosystems.

Although acidification was significant for *Eucalyptus*, *Pinus*, and other conifer plantations, the pH of the control soils (grassland or shrubland) also varied (Fig. 2). This result suggests that the mechanism of acidification across plantation species is likely similar, but the actual impact of the change in pH depends on the conditions of the control site. The relationship between soil pH and soil fertility (e.g., cations) is not linear because of the logarithmic scale of pH; for example, soils with pH between ~5 and 8 have consistently high percentages of Ca in their exchangeable cation pool, but



PLATE 1. Grazing lands near Minas, Uruguay, that have recently been planted with *Eucalyptus*. This region is largely grasslands and has no historical record of significant forests prior to European settlement. These plantations grow rapidly and are usually harvested within 7–10 years of planting. Photo credit: S. T. Berthrong.

below pH 5 the Ca percentage drops precipitously (Brady and Weil 2002). In our study, afforestation with *Pinus* and other conifers lowered pH from 5.7 to 5.3 and 4.6 to 4.3. Although the changes are similar in number of pH units, the acidification in *Pinus* plantations probably has more implications for soil fertility, since the control soils for other conifers were already acidic (>10 times higher proton concentration) and had less exchangeable bases to lose. For example, see the calcium losses in this study (Fig. 1).

#### Soil carbon and nitrogen

We found a significant decrease in soil organic C and N with Pinus afforestation, but not with other species. This result agrees with the conclusions of Guo and Gifford (2002) who found afforestation by pines (but not broadleaf species) significantly reduced soil C. Since soil C and N are indices of soil fertility, the losses of C and N from soil under Pinus plantations may indicate a general loss in soil fertility (Brady and Weil 2002). However, unlike Guo and Gifford (2002), we did not find correlations between plantation age or depth of sampling and the log response ratio. Given that most of the sites were in their first rotation, observed soil responses to afforestation may not yet have come to equilibrium. Also, since afforested plantations are repeatedly harvested, they might not reach equilibrium in the same sense as a natural ecosystem recovering from

The loss of soil C under a plantation with higher primary productivity seems counterintuitive; however,

this loss could be due to differences in the distribution and decomposability of plantation biomass (Guo and Gifford 2002). Plantation tree roots are longer-lived and coarser than typical grass roots, and contribute less to soil organic material (Post and Kwon 2000, Guo and Gifford 2002). Additionally, plantations deposit more C as litter to the forest floor, but there was insufficient data available to evaluate how much C globally was stored as afforested forest floor material (Jobbagy and Jackson 2000, Post and Kwon 2000, Guo and Gifford 2002). A study in Australia found that debris from a Pinus radiata plantation stored a large amount of C, but this only offsets 22% of the carbon lost from the mineral soils due to afforestation (Guo et al. 2006). Additionally, C in plantation forest floor material incorporates more slowly into soil organic matter than in native grass systems (Guo et al. 2006).

Carbon loss from soils as a result of *Pimus* afforestation influences potential rates of C sequestration. The mean loss of soil C under pine plantations in this analysis was 4.1 Mg C/ha; an average plantation with a 20-year rotation time can be assumed to contain ~75 Mg C/ha on average (Vitousek 1991). The loss of soil C due to afforestation is therefore a modest 5.5% of C sequestered in vegetation. Harvesting of plantations usually results in additional losses of C from soils from increased rates of decomposition (Vitousek 1991). Though these losses of C from afforested soils are less than the sequestration potential in biomass, they are large enough to be considered in C budgets of these systems.

A potential method of reducing the impact of soil C and N loss is to retain logging residues on site. As mentioned in Discussion: Exchangeable cations and sodium, logging residues are usually removed or burned before subsequent rotations are planted, which leads to a large loss of C and N (FAO 2002). Removing or burning residues from harvested plantations also decreases soil C and N contents; in Australia, for instance, burning logging residues led to a loss of 200-350 kg N/ha (Merino and Edeso 1999, Mendham et al. 2003b). Conversely, retention of logging residues led to higher soil organic matter and N contents and higher rates of net N mineralization (Goncalves et al. 2000, FAO 2002). Retention also led to increased productivity compared to burned sites in subsequent plantation rotations (Bouillet et al. 2000, Fan et al. 2000, Xu et al. 2000).

Soil C:N increased with both Pinus and Eucalyptus afforestation (Fig. 4). Though the changes in C:N with Eucalyptus were not as large as for Pinus, the increase in C:N is potentially an indicator of lower soil organic matter quality (Brady and Weil 2002). Since Pinus plantations decreased both soil C and N contents, the increased C:N in Pinus plantations suggests that the depletion of N is more rapid (Fig. 4). This more rapid decrease in N is likely due to increased plant uptake of N compared to native grasslands (Jobbagy and Jackson 2004a). Another possible implication of increased C:N ratios in these systems is increased microbial N immobilization (Brady and Weil 2002, Berthrong and Finzi 2006). Microbes immobilize more N in their biomass as C:N increases; as a consequence, mineralization rates are lower, which leads to lower plantavailable nitrogen and lower productivity.

#### Implications and conclusions

This global study indicates that afforestation often leads to more acidic and nutrient-deficient mineral soils, but best management practices can help overcome some of these changes. Although these soil changes could impair the productivity of successive rotations, it is unclear how long it will take to see noticeable productivity declines. Turner and Lambert (1986) estimated that in Australia it would take ~320 years (four rotations) before nutrient depletion (P and Ca) would impair productivity; however, this was estimated by total biomass nutrient stocks and total soil pools, and not from actual measures of productivity over successive plantings (Turner and Lambert 1986). Estimates of Chinese fir plantation yields show that annual biomass production by the third rotation drops by more than 50% (Zhang et al. 2004). In addition to nutrient depletion, plantation harvesting has been shown to compact soil, which reduced regeneration of new seedlings by up to 51.5% (Balbuena et al. 2002).

With afforestation likely to continue as a useful mechanism for offsetting carbon dioxide emissions, management practices should be implemented to reduce soil impacts and improve sustainability. For instance, maintaining soil fertility could be accomplished through site and harvest management tools. Retention of logging slash, on site debarking and retention, and reduced burning of slash have been shown to reduce nutrient (Ca, Mg, N, and others) export, loss of soil organic material, erosion losses, and soil compaction (Merino and Edeso 1999, Bouillet et al. 2000, Ouro et al. 2001, Mendham et al. 2003b, Merino et al. 2004). Depending on initial site conditions, combinations of these different management conservation practices could improve sustainability.

With demand rising for timber products, managers need either to harvest stocks from remaining native forests or to increase sustainable plantation forestry (ABARE and Jaako-Poyry 1999). Reducing soil degradation from afforestation and harvesting is important for productivity and reducing habitat loss. If managed sustainably, afforestation could simultaneously preserve remaining native forests and function as a long-term CO<sub>2</sub> sink.

#### ACKNOWLEDGMENTS

Daniel D. Richter, the Jackson lab, and two anonymous reviewers provided helpful suggestions on the manuscript. Will Cook helped assemble the database, and Justin Baker provided valuable statistical advice. Support for this research came from NSF (BIO #0717191 and dissertation enhancement grant #0725942) as well as from Duke University's Center on Global Change. E. G. Jobbágy received support from the Inter-American Institute for Global Change Research (IAI, CRN II 2031), which is supported by the U.S. National Science Foundation (#0452325). S. T. Berthrong was supported by a U.S. Department of Energy Global Change Education Program (GCEP) Graduate Research Environmental Fellowship (GREF).

#### LITERATURE CITED

ABARE, and Jaako-Poyry. 1999. Global outlook for plantations. Australian Bureau of Agricultural and Resource Economics, Canberra, Australia.

Adams, M. L., M. R. Davis, and K. J. Powell. 2001. Effects of grassland afforestation on exchangeable soil and soil solution aluminium. Australian Journal of Soil Research 39:1003– 1014.

Alfredsson, H., L. M. Condron, M. Clarholm, and M. R. Davis. 1998. Changes in soil acidity and organic matter following the establishment of conifers on former grassland in New Zealand. Forest Ecology and Management 112:245–252.

Alriksson, A., and M. T. Olsson. 1995. Soil changes in different age classes of Norway spruce (*Picea-Abies* (L) Karst) on afforested farmland. Plant and Soil 169:103–110.

Balbuena, R., P. MacDonagh, J. Marquina, D. Jorajuria, A. Terminiello, and J. Claverie. 2002. Wheel traffic influence on poplar regeneration and grass yield. Biosystems Engineering 81:379–384.

Barton, D., S. M. Gammack, M. F. Billett, and M. S. Cresser. 1999. Sulphate adsorption and acidification of *Calluna* heathland and Scots pine forest podzol soils in north-east Scotland. Forest Ecology and Management 114:151–164.

Berthrong, S. T., and A. C. Finzi. 2006. Amino acid cycling in three cold-temperate forests of the northeastern USA. Soil Biology and Biochemistry 38:861–869.

Bi, J., J. A. Blanco, B. Seely, J. P. Kimmins, Y. Ding, and C. Welham. 2007. Yield decline in Chinese-fir plantations: a

- simulation investigation with implications for model complexity. Canadian Journal of Forest Research 37:1615–1630.
- Binkley, D., and S. C. Resh. 1999. Rapid changes in soils following eucalyptus afforestation in Hawaii. Soil Science Society of America Journal 63:222–225.
- Binkley, D., D. Valentine, C. Wells, and U. Valentine. 1989. An empirical analysis of the factors contributing to 20-year decrease in soil pH in an old-field plantation of loblolly pine. Biogeochemistry 8:39–54.
- Bouillet, J. P., J. D. Nzila, J. P. Laclau, and J. Ranger. 2000. Effects of site management on *Eucalyptus* plantations in the equatorial zone, on the coastal plains of the Congo. Pages 11–20 *in* E. K. S. Nambiar, A. Tiarks, C. Cossalter, and J. Ranger, editors. Site management and productivity in tropical plantation forests: a progress report. Center for International Forestry Research, Desa Putera, Indonesia.
- Brady, N. C., and R. R. Weil. 2002. The nature and properties of soils. 13th edition. Prentice Hall, Upper Saddle River, New Jersey, USA.
- Burton, J., C. R. Chen, Z. H. Xu, and H. Ghadiri. 2007. Gross nitrogen transformations in adjacent native and plantation forests of subtropical Australia. Soil Biology and Biochemistry 39:426–433.
- Chapin, F. S., P. Mattson, and H. Mooney. 2002. Principles of terrestrial ecosystem ecology. Springer, New York, New York, USA.
- Chen, C. R., L. M. Condron, M. R. Davis, and R. R. Sherlock. 2000. Effects of afforestation on phosphorus dynamics and biological properties in a New Zealand grassland soil. Plant and Soil 220:151–163.
- Chen, L. D., J. Gong, B. J. Fu, Z. L. Huang, Y. L. Huang, and L. D. Gui. 2007. Effect of land use conversion on soil organic carbon sequestration in the loess hilly area, loess plateau of China. Ecological Research 22:641–648.
- Condron, L. M., and R. H. Newman. 1998. Chemical nature of soil organic matter under grassland and recently established forest. European Journal of Soil Science 49:597–603.
- Cubbage, F., P. MacDonagh, J. S. Júnior, R. Rubilar, P. Donoso, A. Ferreira, V. Hoeflich, V. M. Olmos, G. Ferreira, G. Balmelli, J. Siry, M. N. Báez, and J. Alvarez. 2006. Timber investment returns for selected plantations and native forests in South America and the southern United States. New Forests 33:237–255.
- Davis, M. 1994. Topsoil properties under tussock grassland and adjoining pine forest in Otago, New Zealand. New Zealand Journal of Agricultural Research 37:465–469.
- Davis, M. 1995. Influence of radiata pine seedlings on chemical properties of some New Zealand montane grassland soils. Plant and Soil 176:255–262.
- Davis, M. 2001. Soil properties under pine forest and pasture at two hill country sites in Canterbury. New Zealand Journal of Forestry Science 31:3–17.
- Davis, M. R., and L. M. Condron. 2002. Impact of grassland afforestation on soil carbon in New Zealand: a review of paired-site studies. Australian Journal of Soil Research 40: 675–690.
- Davis, M., and M. H. Lang. 1991. Increased nutrient availability in topsoils under conifers in the South Island high country. New Zealand Journal of Forestry Science 2: 165–179.
- Day, F. P., and C. D. Monk. 1977. Seasonal nutrient dynamics in vegetation on a southern Appalachian watershed. American Journal of Botany 64:1126–1139.
- Del Galdo, I., J. Six, A. Peressotti, and M. F. Cotrufo. 2003. Assessing the impact of land-use change on soil C sequestration in agricultural soils by means of organic matter fractionation and stable C isotopes. Global Change Biology 9:1204–1213.
- Efron, B., and R. J. Tibshirani. 1993. An introduction to the bootstrap. Chapman and Hall, New York, New York, USA.

- Fan, S., C. Yang, Z. He, Z. He, S. Lin, S. Lu, J. Ying, and X. Yang. 2000. Effects of site management in Chinese fir (Cuminghamia lanceolata) plantations in Fujian province, China. Pages 3–10 in E. K. S. Nambiar, A. Tiarks, C. Cossalter, and J. Ranger, editors. Site management and productivity in tropical plantation forests: a progress report. Center for International Forestry Research, Bogor, Indonesia.
- FAO. 2001a. Future production from forest plantations. Report based on the work of C. Brown. United Nations Food and Agriculture Organization (UN FAO), Rome, Italy.
- FAO. 2001b. Global forest resource assessment 2000. United Nations Food and Agriculture Organization (UN FAO), New York, New York, USA.
- FAO. 2002. Forest plantation productivity. Report based on the work of W. J. Libby and C. Palmberg-Lerche. United Nations Food and Agriculture Organization (UN FAO), Rome, Italy.
- FAO. 2006a. Global forest resource assessment 2005. United Nations Food and Agriculture Organization (UN FAO), New York, New York, USA.
- FAO. 2006b. Global planted forests thematic study: results and analysis, by A. Del Lungo, J. Ball, and J. Carle, 38. (http://www.fao.org/foresty/site/10368/en)
- Farley, K. A., G. Pineiro, S. M. Palmer, E. G. Jobbágy, and R. B. Jackson. 2008. Stream acidification and base cation losses with grassland afforestation. Water Resources Research 44:W00A03.
- Garbin, M. L., R. B. Zandavalli, and L. R. Dillenburg. 2006. Soil patches of inorganic nitrogen in subtropical Brazilian plant communities with *Araucaria angustifolia*. Plant and Soil 286:323–337.
- Garg, V., and R. Jain. 1992. Influence of fuelwood trees on sodic soils. Canadian Journal of Forest Research 22:729–735.
- Geary, T. F. 2001. Afforestation in Uruguay—study of a changing landscape. Journal of Forestry 99:35–39.
- Giddens, K. M., R. L. Parfitt, and H. J. Percival. 1997. Comparison of some soil properties under *Pinus radiata* and improved pasture. New Zealand Journal of Agricultural Research 40:409–416.
- Gilmore, A. R., and W. R. Boggess. 1963. Effects of past agricultural practices on the survival and growth of planted trees. Soil Science Society Proceedings 27:98–102.
- Goncalves, J. P., M. I. P. Serrano, K. C. F. S. Mendes, and J. L. Gava. 2000. Effects of site management in a *Eucalyptus grandis* plantation in the humid tropics: São Paulo, Brazil. Pages 3–10 *in* E. K. S. Nambiar, A. Tiarks, C. Cossalter, and J. Ranger, editors. Site management and productivity in tropical plantation forests: a progress report. Center for International Forestry Research, Bogor, Indonesia.
- Groenendijk, F. M., L. M. Condron, and W. C. Rijkse. 2002. Effects of afforestation on organic carbon, nitrogen and sulfur concentrations in New Zealand hill country soils. Geoderma 108:91–100.
- Guevara-Escobar, A., P. D. Kemp, A. D. Mackay, and J. Hodgson. 2002. Soil properties of a widely spaced, planted poplar (*Populus deltoides*)—pasture system in a hill environment. Australian Journal of Soil Research 40:873–886.
- Guo, L. B., E. Bek, and R. M. Gifford. 2006. Woody debris in a 16-year-old *Pinus radiata* plantation in Australia: mass, carbon and nitrogen stocks, and turnover. Forest Ecology and Management 228:145–151.
- Guo, L. B., and R. M. Gifford. 2002. Soil carbon stocks and land use change: a meta analysis. Global Change Biology 8: 345–360.
- Guo, L. B. B., M. B. Wang, and R. M. Gifford. 2007. The change of soil carbon stocks and fine root dynamics after land use change from a native pasture to a pine plantation. Plant and Soil 299:251–262.
- Gurevitch, J., and L. V. Hedges. 2001. Meta-analysis: combining the results of independent experiments. Pages

- 347–369 in S. M. Scheiner and J. Gurevitch, editors. Design and analysis of ecological experiments. Oxford University Press, New York, New York, USA.
- Hawke, M. F., and M. B. O'Connor. 1993. Soil pH and nutrient levels at Tikitere agroforestry research area. Australian Journal of Soil Research 40:873–886.
- Hedges, L. V., J. Gurevitch, and P. S. Curtis. 1999. The metaanalysis of response ratios in experimental ecology. Ecology 80:1150–1156.
- Hoffert, M. I., et al. 2002. Advanced technology paths to global climate stability: energy for a greenhouse planet. Science 298: 981–987.
- Hofstede, R. G. M., J. P. Groenendijk, R. Coppus, J. C. Fehse, and J. Sevink. 2002. Impact of pine plantations on soils and vegetation in the Ecuadorian High Andes. Mountain Research and Development 22:159–167.
- Houghton, R. A., J. L. Hackler, and K. T. Lawrence. 1999. The US carbon budget: contributions from land-use change. Science 285:574–578.
- Huygens, D., P. Boeckx, O. Van Cleemput, C. Oyarzun, and R. Godoy. 2005. Aggregate and soil organic carbon dynamics in South Chilean Andisols. Biogeosciences 2:159–174.
- Jackson, R. B., J. L. Banner, E. G. Jobbagy, W. T. Pockman, and D. H. Wall. 2002. Ecosystem carbon loss with woody plant invasion of grasslands. Nature 418:623–626.
- Jackson, R. B., E. G. Jobbagy, R. Avissar, S. B. Roy, D. J. Barrett, C. W. Cook, K. A. Farley, D. C. le Maitre, B. A. McCarl, and B. C. Murray. 2005. Trading water for carbon with biological sequestration. Science 310:1944–1947.
- Jackson, R. B., and W. H. Schlesinger. 2004. Curbing the U.S. carbon deficit. Proceedings of the National Academy of Sciences (USA) 101:15827–15829.
- Jain, R. K., and B. Singh. 1998. Biomass production and soil amelioration in a high density *Terminalia arjuna* plantation on sodic soils. Biomass and Bioenergy 15:187–192.
- Jobbagy, E. G., and R. B. Jackson. 2000. The vertical distribution of soil organic carbon and its relation to climate and vegetation. Ecological Applications 10:423–436.
- Jobbagy, E. G., and R. B. Jackson. 2003. Patterns and mechanisms of soil acidification in the conversion of grasslands to forests. Biogeochemistry 64:205–229.
- Jobbagy, E. G., and R. B. Jackson. 2004a. Groundwater use and salinization with grassland afforestation. Global Change Biology 10:1299–1312.
- Jobbagy, E. G., and R. B. Jackson. 2004b. The uplift of soil nutrients by plants: biogeochemical consequences across scales. Ecology 85:2380–2389.
- Jug, A., F. Makeschin, K. E. Rehfuess, and C. Hofmann-Schielle. 1999. Short-rotation plantations of balsam poplars, aspen and willows on former arable land in the Federal Republic of Germany. III. Soil ecological effects. Forest Ecology and Management 121:85–99.
- Lal, R. 2008. Carbon sequestration. Philosophical Transactions of the Royal Society 363:815–830.
- Lilienfein, J., W. Wilcke, M. A. Ayarza, L. Vilela, S. D. Lima, and W. Zech. 2000. Soil acidification in *Pinus caribaea* forests on Brazilian savanna Oxisols. Forest Ecology and Management 128:145–157.
- Lima, A. M. N., I. R. Silva, J. C. L. Neves, R. F. Novais, N. F. Barros, E. S. Mendonca, T. J. Smyth, M. S. Moreira, and F. P. Leite. 2006. Soil organic carbon dynamics following afforestation of degraded pastures with eucalyptus in southeastern Brazil. Forest Ecology and Management 235: 219–231.
- Mann, L. K. 1986. Changes in soil carbon storage after cultivation. Soil Science 142:279–288.
- Mao, D. M., Y. W. Min, L. L. Yu, R. Martens, and H. Insam. 1992. Effect of afforestation on microbial biomass and activity in soils of tropical China. Soil Biology and Biochemistry 24:865–872.

- Markewitz, D., D. D. Richter, H. L. Allen, and J. B. Urrego. 1998. Three decades of observed soil acidification in the Calhoun experimental forest: Has acid rain made a difference? Soil Science Society of America Journal 62:1428–1439.
- Marschner, H. 1995. Mineral nutrition of higher plants. Second edition. Academic Press, New York, New York, USA.
- Martens, D. A., T. E. Reedy, and D. T. Lewis. 2004. Soil organic carbon content and composition of 130-year crop, pasture and forest land-use managements. Global Change Biology 10:65–78.
- McCarl, B. A., and U. A. Schneider. 2001. Climate change—greenhouse gas mitigation in U.S. agriculture and forestry. Science 294:2481–2482.
- Mendham, D. S., A. M. O'Connell, and T. S. Grove. 2003a. Change in soil carbon after land clearing or afforestation in highly weathered lateritic and sandy soils of south-western Australia. Agriculture Ecosystems and Environment 95:143–156.
- Mendham, D. S., A. M. O'Connell, T. S. Grove, and S. J. Rance. 2003b. Residue management effects on soil carbon and nutrient contents and growth of second rotation eucalypts. Forest Ecology and Management 181:357–372.
- Menyailo, O. V., B. A. Hungate, and W. Zech. 2002. Tree species mediated soil chemical changes in a Siberian artificial afforestation experiment—tree species and soil chemistry. Plant and Soil 242:171–182.
- Merino, A., and J. M. Edeso. 1999. Soil fertility rehabilitation in young *Pinus radiata* D. Don. plantations from northern Spain after intensive site preparation. Forest Ecology and Management 116:83–91.
- Merino, A., A. Fernandez-Lopez, F. Solla-Gullon, and J. M. Edeso. 2004. Soil changes and tree growth in intensively managed *Pinus radiata* in northern Spain. Forest Ecology and Management 196:393–404.
- Montagnini, F. 2000. Accumulation in above-ground biomass and soil storage of mineral nutrients in pure and mixed plantations in a humid tropical lowland. Forest Ecology and Management 134:257–270.
- Musto, J. W. 1992. Impacts of plantation forestry on various soil types. Pages 38–51 *in* Institute for Commercial Forestry Research annual research report. ICFR, Scottsville, South Africa
- Muys, B., and N. Lust. 1993. Ecological changes following afforestation with different tree species on a sandy loam soil in Flanders, Belgium. Pages 179–189 *in* C. Watkins, editor. Ecological effects of afforestation. CAB international, Wallingford, UK.
- Nielsen, K. E., U. L. Ladekarl, and P. Nornberg. 1999. Dynamic soil processes on heathland due to changes in vegetation to oak and Sitka spruce. Forest Ecology and Management 114:107–116.
- Noble, A. D., I. P. Little, and P. J. Randall. 1999. The influence of *Pinus radiata*, *Quercus suber*, and improved pasture on soil chemical properties. Australian Journal of Soil Research 37: 509–526.
- Nosetto, M. D., E. G. Jobbagy, and J. M. Paruelo. 2006. Carbon sequestration in semi-arid rangelands: comparison of *Pinus ponderosa* plantations and grazing exclusion in NW Patagonia. Journal of Arid Environments 67:142–156.
- O'Connell, A. M., T. S. Grove, D. S. Mendham, and S. J. Rance. 2003. Changes in soil N status and N supply rates in agricultural land afforested with eucalypts in south-western Australia. Soil Biology and Biochemistry 35:1527–1536.
- Ohta, S. 1990. Initial soil changes associated with afforestation with *Acacia auriculiformis* and *Pinus kesiya* on denuded grasslands of the Pantabangan area, Central Luzon, the Philippines. Soil Science and Plant Nutrition 36:633–643.
- Ouro, G., P. Perez-Batallon, and A. Merino. 2001. Effects of sylvicultural practices on nutrient status in a *Pinus radiata* plantation: nutrient export by tree removal and nutrient

- dynamics in decomposing logging residues. Annals of Forest Science 58:411–422.
- Pacala, S., and R. Socolow. 2004. Stabilization wedges: solving the climate problem for the next 50 years with current technologies. Science 305:968–972.
- Parfitt, R. L., H. J. Percival, R. A. Dahlgren, and L. F. Hill. 1997. Soil and solution chemistry under pasture and radiata pine in New Zealand. Plant and Soil 191:279–290.
- Parfitt, R. L., D. J. Ross, and L. F. Hill. 2003a. Soil nitrogen mineralisation changes rapidly when pine is planted into herbicide-treated pasture—the first two years of growth. Australian Journal of Soil Research 41:459–469.
- Parfitt, R. L., N. A. Scott, D. J. Ross, G. J. Salt, and K. R. Tate. 2003b. Land-use change effects on soil C and N transformations in soils of high N status: comparisons under indigenous forest, pasture and pine plantation. Biogeochemistry 66:203–221.
- Payet, C., M. C. Scholes, and K. Balkwill. 2001. Some effects of the cultivation of pine on the chemistry of ultramafic soils. South African Journal of Science 97:603–608.
- Post, W. M., and K. C. Kwon. 2000. Soil carbon sequestration and land-use change: processes and potential. Global Change Biology 6:317–327.
- Prosser, I. P., K. J. Hailes, M. D. Melville, R. P. Avery, and C. J. Slade. 1993. A comparison of soil acidification and aluminum under eucalyptus forest and unimproved pasture. Australian Journal of Soil Research 31:245–254.
- Quideau, S. A., and J. G. Bockheim. 1997. Biogeochemical cycling following planting to red pine on a sandy prairie soil. Journal of Environmental Quality 26:1167–1175.
- Resh, S. C., D. Binkley, and J. A. Parrotta. 2002. Greater soil carbon sequestration under nitrogen-fixing trees compared with eucalyptus species. Ecosystems 5:217–231.
- Reynolds, B., C. Neal, M. Hornung, S. Hughes, and P. A. Stevens. 1988. Impact of afforestation on the soil solution chemistry of stagnopodzols in Mid-Wales. Water Air and Soil Pollution 38:55–70.
- Rhoades, C., and D. Binkley. 1996. Factors influencing decline in soil pH in Hawaiian *Eucalyptus* and *Albizia* plantations. Forest Ecology and Management 80:47–56.
- Richter, D. D., and D. Markewitz. 1995. How deep is soil? BioScience 45:600–609.
- Richter, D. D., D. Markewitz, C. G. Wells, H. L. Allen, R. April, P. R. Heine, and B. Urrego. 1994. Soil chemical change during three decades in an old-field loblolly-pine (*Pinus taeda* L) ecosystem. Ecology 75:1463–1473.
- Ross, D. J., K. R. Tate, N. A. Scott, and C. W. Feltham. 1999. Land-use change: effects on soil carbon, nitrogen and phosphorus pools and fluxes in three adjacent ecosystems. Soil Biology and Biochemistry 31:803–813.
- Ross, D. J., K. R. Tate, N. A. Scott, R. H. Wilde, N. J. Rodda, and J. A. Townsend. 2002. Afforestation of pastures with *Pinus radiata* influences soil carbon and nitrogen pools and mineralisation and microbial properties. Australian Journal of Soil Research 40:1303–1318.
- Saggar, S., C. B. Hedley, and G. J. Salt. 2001. Soil microbial biomass, metabolic quotient, and carbon and nitrogen mineralisation in 25-year-old *Pinus radiata* agroforestry regimes. Australian Journal of Soil Research 39:491–504.
- Schipper, L., and G. Sparling. 2000. Performance of soil condition indicators across taxonomic groups and land uses. Soil Science Society of America Journal 64:300–311.
- Schlesinger, W. H. 1997. Biogeochemistry: an analysis of global change. Second edition. Academic Press, Boston, Massachusetts.

- Scott, N. A., K. R. Tate, D. J. Ross, and A. Parshotam. 2006. Processes influencing soil carbon storage following afforestation of pasture with *Pinus radiata* at different stocking densities in New Zealand. Australian Journal of Soil Research 44:85–96.
- Sharrow, S. H., and S. Ismail. 2004. Carbon and nitrogen storage in agroforests, tree plantations, and pastures in western Oregon, USA. Agroforestry Systems 60:123–130.
- Singh, G., H. Singh, and P. P. Bhojvaid. 1998. Amelioration of sodic soils by trees for wheat and oat production. Land Degradation and Development 9:453–462.
- Sparling, G. P., T. G. Shepherd, and L. A. Schipper. 2000. Topsoil characteristics of three contrasting New Zealand soils under four long-term land uses. New Zealand Journal of Agricultural Research 43:569–583.
- Turner, J., and M. J. Lambert. 1986. Effects of forest harvesting nutrient removals on soil nutrient reserves. Oecologia 70: 140–148.
- Vesterdal, L., E. Ritter, and P. Gundersen. 2002. Change in soil organic carbon following afforestation of former arable land. Forest Ecology and Management 169:137–147.
- Vitousek, P. M. 1991. Can planted forests counteract increasing atmospheric carbon dioxide? Journal of Environmental Quality 20:348–354.
- Williams, B. L., J. M. Cooper, and D. G. Pyatt. 1977. Effects of afforestation with *Pinus contorta* on nutrient content, acidity and exchangeable cations in peat. Forestry 51:29–35.
- Wright, J. A., A. DiNicola, and E. Gaitan. 2000. Latin American forest plantations—opportunities for carbon sequestration, economic development, and financial returns. Journal of Forestry 98:20–23.
- Wu, Y. Q., G. H. Liu, B. J. Fu, Z. F. Liu, and H. F. Hu. 2006. Comparing soil CO<sub>2</sub> emission in pine plantation and oak shrub: dynamics and correlations. Ecological Research 21: 840–848.
- Xu, D. P., Z. J. Yang, B. Dell, and M. Gong. 2000. Effects of site management in *Eucalyptus urophylla* plantations in Guangdong province, China. Pages 3–10 in E. K. S. Nambiar, A. Tiarks, C. Cossalter, and J. Ranger, editors. Site management and productivity in tropical plantation forests: a progress report. Center for International Forestry Research, Bogor, Indonesia.
- Yeates, G. W., M. F. Hawke, and W. C. Rijkse. 2000. Changes in soil fauna and soil conditions under *Pinus radiata* agroforestry regimes during a 25-year tree rotation. Biology and Fertility of Soils 31:391–406.
- Yeates, G. W., and S. Saggar. 1998. Comparison of soil microbial properties and fauna under tussock-grassland and pine plantation. Journal of the Royal Society of New Zealand 28:523–535.
- Yuste, J. C., D. D. Baldocchi, A. Gershenson, A. Goldstein, L. Misson, and S. Wong. 2007. Microbial soil respiration and its dependency on carbon inputs, soil temperature and moisture. Global Change Biology 13:2018–2035.
- Zhang, X. Q., M. U. F. Kirschbaum, Z. H. Hou, and Z. H. Guo. 2004. Carbon stock changes in successive rotations of Chinese fir (*Cunninghamia lanceolata* (Lamb.) Hook) plantations. Forest Ecology and Management 202:131–147.
- Zhao, Q., D. H. Zeng, D. K. Lee, X. Y. He, Z. P. Fan, and Y. H. Jin. 2007. Effects of *Pinus sylvestris* var. *mongolica* afforestation on soil phosphorus status of the Keerqin Sandy Lands in China. Journal of Arid Environments 69:569–582.
- Zinn, Y. L., D. V. S. Resck, and J. E. da Silva. 2002. Soil organic carbon as affected by afforestation with *Eucalyptus* and *Pinus* in the Cerrado region of Brazil. Forest Ecology and Management 166:285–294.